

**Write a story, paper, article,
e-textbook, or make a project,
lesson, or presentation!**

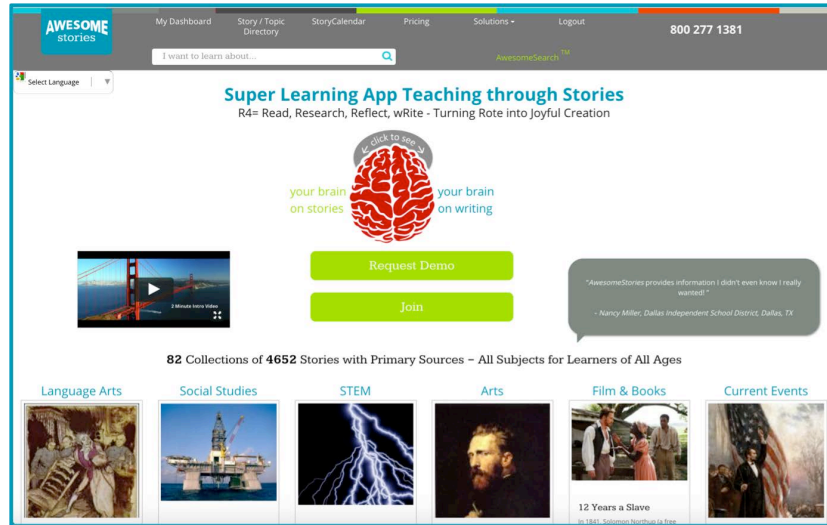
Dive in to StoryMaker™.

Whether you are going for fiction or nonfiction, the video tutorials will help you envision your story, structure your research to give your work depth and color, assist with finding sources, and citing them well.

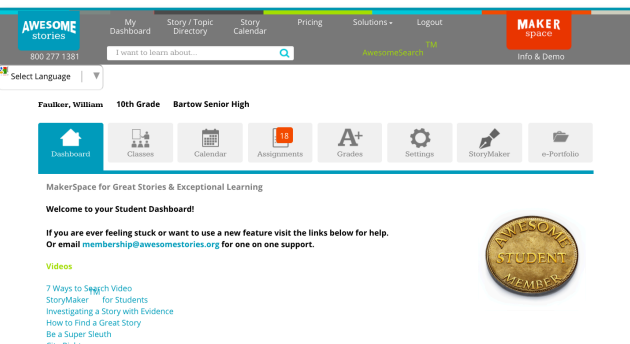
Choose media from the AwesomeStories archive (automatically-cited,) from other archives, from the Internet, or upload your own photos, videos, art work, music or documents.

Share your work on www.awesomestories.com, and you will be a cited creator!

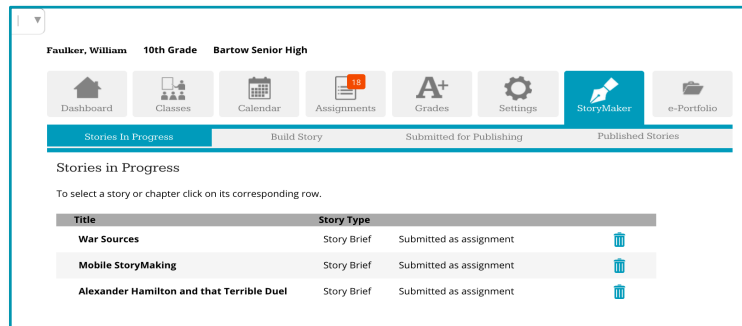
1 → www.AwesomeStories.com



2 Use Video & PDF Guides on your Dashboard

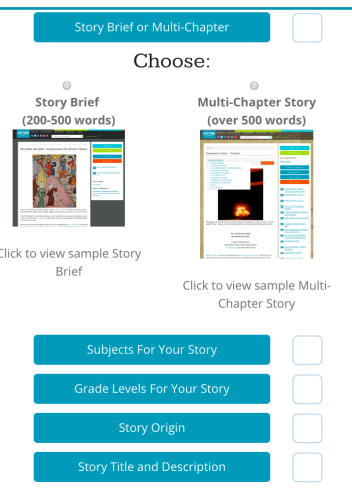


3 Choose "StoryMaker" from your Dashboard

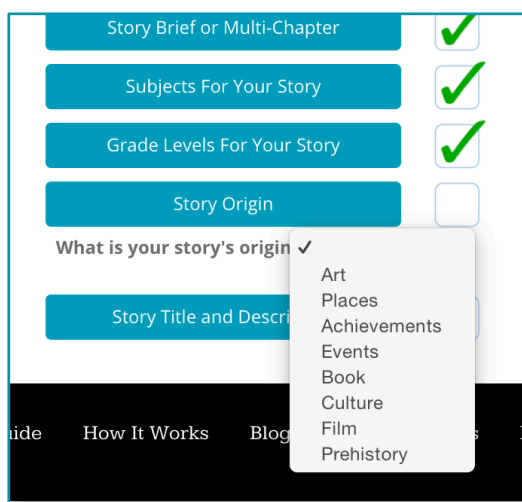


4 Choose "Build Story"

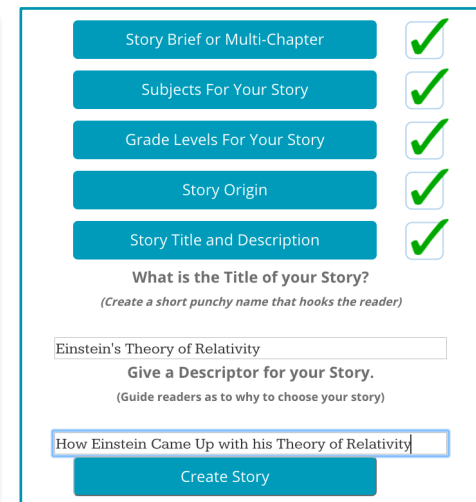
Choose 1 page or multi



5 Choose Grade Levels, Subject, and Story Origin



6 Title & Describe Your Story (changeable as you write)



Preview

Write a “Question to Ponder” (Q2P) if you’d like to spark readers’ thoughts. Read your story aloud and upload the MP3 file so readers can listen to you as they read.

[illegible]